

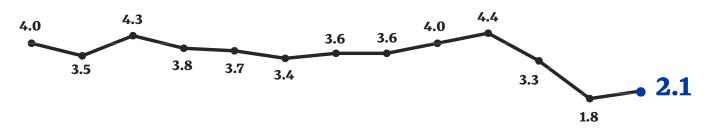
OCTOBER 2024 PRICE STATISTICS EASTERN VISAYAS

(FOR ALL INCOME, 2018 - Base Year)

Reference No. IG-202411-0800-32

Date of Release: 07 November 2024

Inflation Rate in Eastern Visayas increased to 2.1% in October 2024



Feb Oct Nov Dec Jan Mar Apr May Jun Jul Aug Sept Oct 2023 2023 2023 2024 2024 2024 2024 2024 2024 2024 2024 2024 2024

IR BY COMMODITY GROUP

Commodity Group Sep 2024 Oct 2024

All Items	1.8%	2.1%
Food & Non- Alcoholic Beverages	2.2%	2.7%
Alcoholic Beverages	2.20/	2.20/

Alcoholic Beverages and Tobacco	2.3%	2.2%
	1	

	Clothing and Footwear	0.7%	0.7%
A	Housing, Water,	–	

Housing, Water, Electricity, Gas & Other Fuels	3.6%	3.5%
Other Fuels		

Furnishings, Household Equipment & Routine Maintenance of the House	2.7%	2.2%
---	------	------

	Maintenance of the House		
*	Health	2.2%	2.3%

Transport	-4.4%	-3.3%







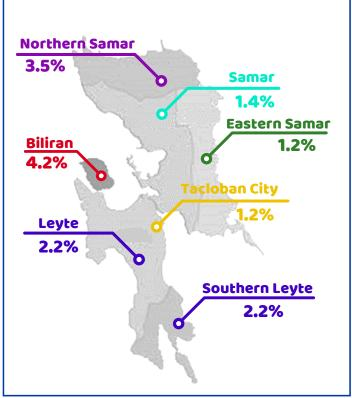




1.9%

Icons credit: www.flaticons.com

BILIRAN posts highest inflation rate in EV



PURCHASING POWER OF PESO (PPP)



PPP in EV was recorded at PhP 0.80. This means that a peso in 2018 was only worth 80 centavos in October 2024.

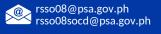
Biliran, Leyte, and Southern Leyte, registered the **strongest PPP** at PhP 0.81, while Samar and Samar posted the weakest at PhP 0.77.







1.8%







YAY