

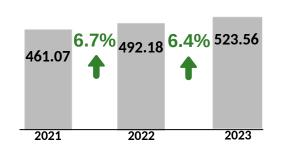
2023 GROSS REGIONAL DOMESTIC EXPENDITURE **EASTERN VISAYAS**

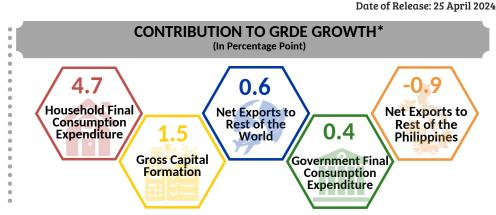
(At constant 2018 prices)

Reference No. IG-202404-0800-15

GROSS REGIONAL DOMESTIC EXPENDITURE

(In Billion Pesos)





GROWTH RATES BY EXPENDITURE ITEM



Imports of Goods & Services from Rest of the World 13.5%



Gross Capital Formation 4.9%



Exports of Goods & Services to Rest of the World 7.8%



Government Final Consumption Expenditure 1.8%

Household Final Consumption Expenditure 5.3%

PER CAPITA HOUSEHOLD FINAL CONSUMPTION EXPENDITURE



PERCENT SHARE TO GRDE BY EXPENDITURE ITEM

Net Exports to the Rest of the Philippines







87.8%

16.2%

Net Exports to the Rest of the World



Billion **GRDE**



Gross Capital Formation

29.6%

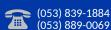


Government Final Consumption Expenditure

22.1

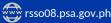
*Details may not add up to totals due to rounding. Source: Philippine Statistics Authority











Icons credit: www.flaticons.com